

Ex) Split the shape into 4 equal parts and label each part.




2) Split the shape into 6 equal parts and label each part.




4) Split the shape into 2 equal parts and label each part.



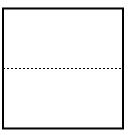
6) Split the shape into 2 equal parts and label each part.




8) Split the shape into 4 equal parts and label each part.




1) Split the shape into 8 equal parts and label each part.




3) Split the shape into 3 equal parts and label each part.



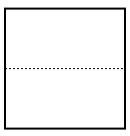
5) Split the shape into 8 equal parts and label each part.



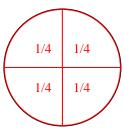
7) Split the shape into 3 equal parts and label each part.




9) Split the shape into 6 equal parts and label each part.



Ex) Split the shape into 4 equal parts and label each part.



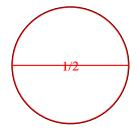
2) Split the shape into 6 equal parts and label each part.



4) Split the shape into 2 equal parts and label each part.




6) Split the shape into 2 equal parts and label each part.




8) Split the shape into 4 equal parts and label each part.



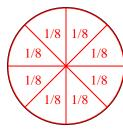
1) Split the shape into 8 equal parts and label each part.



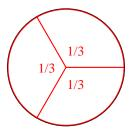
3) Split the shape into 3 equal parts and label each part.



5) Split the shape into 8 equal parts and label each part.



7) Split the shape into 3 equal parts and label each part.



9) Split the shape into 6 equal parts and label each part.


1/6	1/6	1/6
1/6	1/6	1/6

1


www.CommonCoreSheets.com

 1-9
 89
 78
 67
 56
 44
 33
 22
 11
 0


Ex) Split the shape into 6 equal parts and label each part.




2) Split the shape into 4 equal parts and label each part.



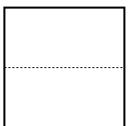
4) Split the shape into 3 equal parts and label each part.



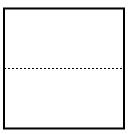
6) Split the shape into 4 equal parts and label each part.




8) Split the shape into 6 equal parts and label each part.




1) Split the shape into 8 equal parts and label each part.



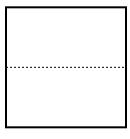
3) Split the shape into 2 equal parts and label each part.




5) Split the shape into 3 equal parts and label each part.



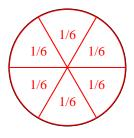
7) Split the shape into 8 equal parts and label each part.



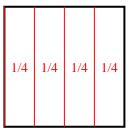
9) Split the shape into 2 equal parts and label each part.



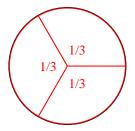
Ex) Split the shape into 6 equal parts and label each part.



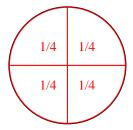
2) Split the shape into 4 equal parts and label each part.



4) Split the shape into 3 equal parts and label each part.



6) Split the shape into 4 equal parts and label each part.



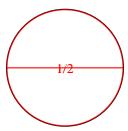
8) Split the shape into 6 equal parts and label each part.

1/6	1/6	1/6
1/6	1/6	1/6

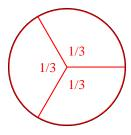
1) Split the shape into 8 equal parts and label each part.



3) Split the shape into 2 equal parts and label each part.



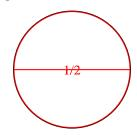
5) Split the shape into 3 equal parts and label each part.



7) Split the shape into 8 equal parts and label each part.

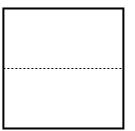
1/8	1/8	1/8	1/8
1/8	1/8	1/8	1/8

9) Split the shape into 2 equal parts and label each part.




www.CommonCoreSheets.com


Ex) Split the shape into 4 equal parts and label each part.




2) Split the shape into 2 equal parts and label each part.




4) Split the shape into 3 equal parts and label each part.




6) Split the shape into 8 equal parts and label each part.




8) Split the shape into 6 equal parts and label each part.




1) Split the shape into 8 equal parts and label each part.




3) Split the shape into 6 equal parts and label each part.




5) Split the shape into 4 equal parts and label each part.



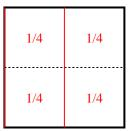
7) Split the shape into 3 equal parts and label each part.



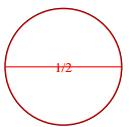
9) Split the shape into 2 equal parts and label each part.



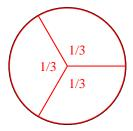
Ex) Split the shape into 4 equal parts and label each part.



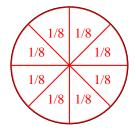
2) Split the shape into 2 equal parts and label each part.



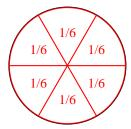
4) Split the shape into 3 equal parts and label each part.




6) Split the shape into 8 equal parts and label each part.



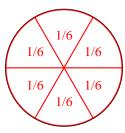
8) Split the shape into 6 equal parts and label each part.



1) Split the shape into 8 equal parts and label each part.



3) Split the shape into 6 equal parts and label each part.



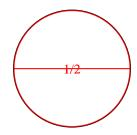
5) Split the shape into 4 equal parts and label each part.



7) Split the shape into 3 equal parts and label each part.

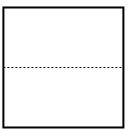


9) Split the shape into 2 equal parts and label each part.




3


Ex) Split the shape into 8 equal parts and label each part.




2) Split the shape into 2 equal parts and label each part.




4) Split the shape into 4 equal parts and label each part.




6) Split the shape into 6 equal parts and label each part.




8) Split the shape into 8 equal parts and label each part.




1) Split the shape into 6 equal parts and label each part.




3) Split the shape into 3 equal parts and label each part.




5) Split the shape into 3 equal parts and label each part.




7) Split the shape into 4 equal parts and label each part.



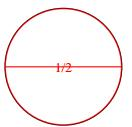
9) Split the shape into 2 equal parts and label each part.



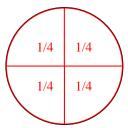
Ex) Split the shape into 8 equal parts and label each part.



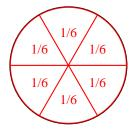
2) Split the shape into 2 equal parts and label each part.




4) Split the shape into 4 equal parts and label each part.




6) Split the shape into 6 equal parts and label each part.



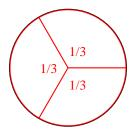
8) Split the shape into 8 equal parts and label each part.



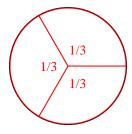
1) Split the shape into 6 equal parts and label each part.



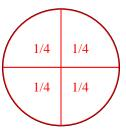
3) Split the shape into 3 equal parts and label each part.



5) Split the shape into 3 equal parts and label each part.




7) Split the shape into 4 equal parts and label each part.



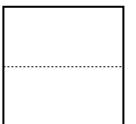
9) Split the shape into 2 equal parts and label each part.




Ex) Split the shape into 8 equal parts and label each part.




2) Split the shape into 6 equal parts and label each part.



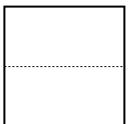
4) Split the shape into 3 equal parts and label each part.




6) Split the shape into 4 equal parts and label each part.




8) Split the shape into 8 equal parts and label each part.




1) Split the shape into 4 equal parts and label each part.




3) Split the shape into 2 equal parts and label each part.




5) Split the shape into 2 equal parts and label each part.



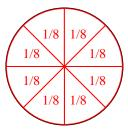
7) Split the shape into 3 equal parts and label each part.




9) Split the shape into 6 equal parts and label each part.



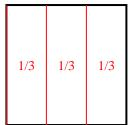
Ex) Split the shape into 8 equal parts and label each part.




2) Split the shape into 6 equal parts and label each part.



4) Split the shape into 3 equal parts and label each part.



6) Split the shape into 4 equal parts and label each part.



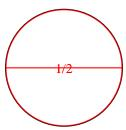
8) Split the shape into 8 equal parts and label each part.

1/8	1/8	1/8	1/8
1/8	1/8	1/8	1/8

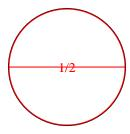
1) Split the shape into 4 equal parts and label each part.



3) Split the shape into 2 equal parts and label each part.



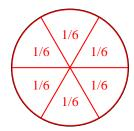
5) Split the shape into 2 equal parts and label each part.



7) Split the shape into 3 equal parts and label each part.




9) Split the shape into 6 equal parts and label each part.




www.CommonCoreSheets.com

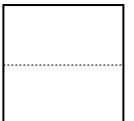
Ex) Split the shape into 3 equal parts and label each part.




2) Split the shape into 2 equal parts and label each part.




4) Split the shape into 8 equal parts and label each part.




6) Split the shape into 6 equal parts and label each part.




8) Split the shape into 3 equal parts and label each part.




1) Split the shape into 6 equal parts and label each part.



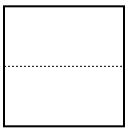
3) Split the shape into 4 equal parts and label each part.




5) Split the shape into 8 equal parts and label each part.



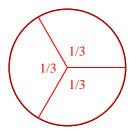
7) Split the shape into 4 equal parts and label each part.




9) Split the shape into 2 equal parts and label each part.



Ex) Split the shape into 3 equal parts and label each part.



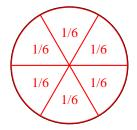
2) Split the shape into 2 equal parts and label each part.



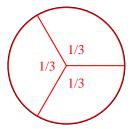
4) Split the shape into 8 equal parts and label each part.



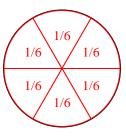
6) Split the shape into 6 equal parts and label each part.



8) Split the shape into 3 equal parts and label each part.



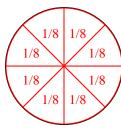
1) Split the shape into 6 equal parts and label each part.



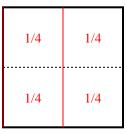
3) Split the shape into 4 equal parts and label each part.



5) Split the shape into 8 equal parts and label each part.



7) Split the shape into 4 equal parts and label each part.




9) Split the shape into 2 equal parts and label each part.


1/2 1.	/2
--------	----

www.CommonCoreSheets.com


Ex) Split the shape into 2 equal parts and label each part.




2) Split the shape into 6 equal parts and label each part.




4) Split the shape into 3 equal parts and label each part.




6) Split the shape into 8 equal parts and label each part.



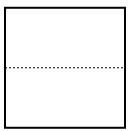
8) Split the shape into 4 equal parts and label each part.




1) Split the shape into 8 equal parts and label each part.




3) Split the shape into 4 equal parts and label each part.




5) Split the shape into 6 equal parts and label each part.




7) Split the shape into 2 equal parts and label each part.



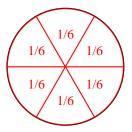
9) Split the shape into 3 equal parts and label each part.



Ex) Split the shape into 2 equal parts and label each part.



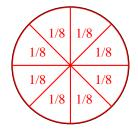
2) Split the shape into 6 equal parts and label each part.



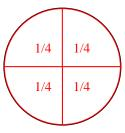
4) Split the shape into 3 equal parts and label each part.



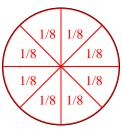
6) Split the shape into 8 equal parts and label each part.



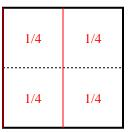
8) Split the shape into 4 equal parts and label each part.



1) Split the shape into 8 equal parts and label each part.



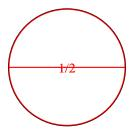
3) Split the shape into 4 equal parts and label each part.



5) Split the shape into 6 equal parts and label each part.



7) Split the shape into 2 equal parts and label each part.




9) Split the shape into 3 equal parts and label each part.


1/3	1/3	1/3
-----	-----	-----

www.CommonCoreSheets.com


Ex) Split the shape into 6 equal parts and label each part.




2) Split the shape into 3 equal parts and label each part.




4) Split the shape into 4 equal parts and label each part.




6) Split the shape into 2 equal parts and label each part.




8) Split the shape into 8 equal parts and label each part.



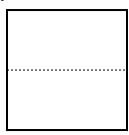
1) Split the shape into 2 equal parts and label each part.




3) Split the shape into 8 equal parts and label each part.




5) Split the shape into 4 equal parts and label each part.



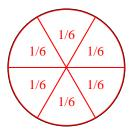
7) Split the shape into 3 equal parts and label each part.



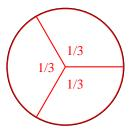
9) Split the shape into 6 equal parts and label each part.



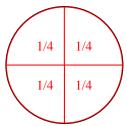
Ex) Split the shape into 6 equal parts and label each part.




2) Split the shape into 3 equal parts and label each part.



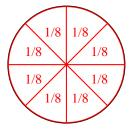
4) Split the shape into 4 equal parts and label each part.




6) Split the shape into 2 equal parts and label each part.



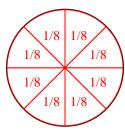
8) Split the shape into 8 equal parts and label each part.



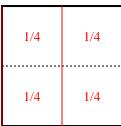
1) Split the shape into 2 equal parts and label each part.



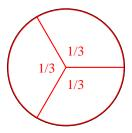
3) Split the shape into 8 equal parts and label each part.



5) Split the shape into 4 equal parts and label each part.




7) Split the shape into 3 equal parts and label each part.




9) Split the shape into 6 equal parts and label each part.



Ex) Split the shape into 2 equal parts and label each part.




2) Split the shape into 4 equal parts and label each part.



4) Split the shape into 3 equal parts and label each part.




6) Split the shape into 6 equal parts and label each part.




8) Split the shape into 2 equal parts and label each part.




1) Split the shape into 6 equal parts and label each part.




3) Split the shape into 8 equal parts and label each part.




5) Split the shape into 4 equal parts and label each part.



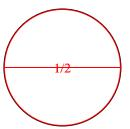
7) Split the shape into 8 equal parts and label each part.



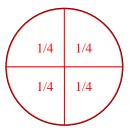
9) Split the shape into 3 equal parts and label each part.



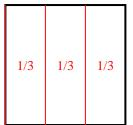
Ex) Split the shape into 2 equal parts and label each part.



2) Split the shape into 4 equal parts and label each part.



4) Split the shape into 3 equal parts and label each part.




6) Split the shape into 6 equal parts and label each part.



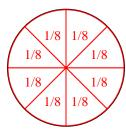
8) Split the shape into 2 equal parts and label each part.



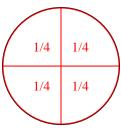
1) Split the shape into 6 equal parts and label each part.



3) Split the shape into 8 equal parts and label each part.



5) Split the shape into 4 equal parts and label each part.



7) Split the shape into 8 equal parts and label each part.




9) Split the shape into 3 equal parts and label each part.

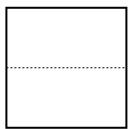
1/3	1/3	1/3
-----	-----	-----

9


Ex) Split the shape into 8 equal parts and label each part.




2) Split the shape into 6 equal parts and label each part.




4) Split the shape into 2 equal parts and label each part.




6) Split the shape into 8 equal parts and label each part.




8) Split the shape into 4 equal parts and label each part.




1) Split the shape into 3 equal parts and label each part.



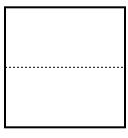
3) Split the shape into 4 equal parts and label each part.




5) Split the shape into 3 equal parts and label each part.



7) Split the shape into 6 equal parts and label each part.



9) Split the shape into 2 equal parts and label each part.




www.CommonCoreSheets.com

 1-9
 89
 78
 67
 56
 44
 33
 22
 11
 0

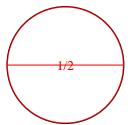
Ex) Split the shape into 8 equal parts and label each part.



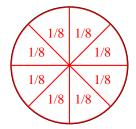
2) Split the shape into 6 equal parts and label each part.



4) Split the shape into 2 equal parts and label each part.



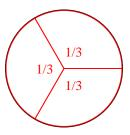
6) Split the shape into 8 equal parts and label each part.



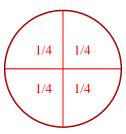
8) Split the shape into 4 equal parts and label each part.

1/4	1/4
1/4	1/4

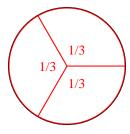
1) Split the shape into 3 equal parts and label each part.



3) Split the shape into 4 equal parts and label each part.



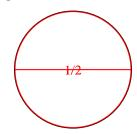
5) Split the shape into 3 equal parts and label each part.



7) Split the shape into 6 equal parts and label each part.

1/6	1/6	1/6
1/6	1/6	1/6

9) Split the shape into 2 equal parts and label each part.



www.CommonCoreSheets.com